


BEST PRACTICES FOR MANAGING A MULTI-VENDOR STORAGE ENVIRONMENT

By: George Crump







BEST PRACTICES FOR MANAGING A MULTI-VENDOR STORAGE ENVIRONMENT

The eternal quest for IT managers is to find a single storage platform that meets all their needs, one that's fast, scalable, reliable, and affordable. The problem is that this is a difficult goal to attain. There's always a system that's better suited for a particular task. Ignoring the opportunity to use one of these project specific products in favor of a one-size-fits-all strategy may cost the organization a competitive edge or simply not be practical given the reality of IT budgets.

A multi-vendor strategy allows the flexibility to address specific business needs whether it be performance, capacity, or cost. However, storage management becomes a critical part of such a strategy, so that the flexibility and cost savings it provides don't get lost in administrative complexity. IT managers need a set of best practices so that once several project-specific products have been implemented they can still be effectively managed.

BEST PRACTICE # 1 – UNIFY AND NORMALIZE YOUR VIEW

The first best practice is to collect data from all the different storage platforms and centralize them into a single interface or management suite. The software that's provided by storage vendors do a fairly good job of reporting on their particular operating conditions. The problem is that they typically don't have a holistic view of multiple storage devices and, only do so if the entire environment consists of their products.

Even if the organization is able to settle on a single storage vendor, the vendors themselves have multiple products for multiple purposes, often the result of product line acquisitions. With most vendors, it's uncommon for their software to provide reporting across all of these offerings. And where there are common statistics reported between systems, how they are reported may be different. For example, some vendors may report free capacity in GBs, while others may do it in TBs.

rage Hom	e									
All Storage Objects EDUT HELP					All Active Alerts (80) ALL UNACKNOWLEDGED ALERTS	ALL ACTIVE ALERTS EDIT HEL				
🗄 🚉 Dell							ALERT NAME	MESSAGE	TRIGGERING OBJECT	ACTIVE
🗄 💼 ЕМС							Alert me when a component goes into warning or critical state	Alert me when a component goes into warning or critical state	Page Reads/sec	tm
Storage Objects by Performance Risk					Alert me when a component goes into warning or critical state	Page Writes/sec	1m			
RESOURCE		TYPE	ARRAY	LATENCY	IOPS	THROUGHPUT	LUN Total Latency is greater than or equal to 20ms	LUN Total Latency is greater than or equal to 20ms was triggered.	tex-esx-02_RDM	28m
St.Petersburg ES3G 5.5 Cluster Lun12		COC3-190		57 ms	10 0.27 MB/s			LUN Total Latency is greater than or equal to 20ms was triggered.	St Petersburg ESXI 5.5 Cluster Lun12	58m
lab-dem-sql-lu		Lun	GCX3-10c	55 ms	104	17.26 MB/s		Alert me when a component goes into		
tex-esx-02_Ri		Lun	GCX3-10c	153 ms	6	0.07 MB/s	into warning or critical state	warning or critical state	Memory	1h 30m
Tokyo Hyper-		Lun	CX3-10c	97 ms	0	0.00 MB/s	id d Page 1 of 16)	Items on page 5 Show all	Displaying objects	1 - 5 of 8
torage Obje	cts by Capac	ity Risk				EDIT HELP	1695 SAM Monitor Up			
RESOURCE	TYPE	ARRAY	LAST 7 DAYS		WARNING	CRITICAL AT CAPACITY	A24 Licensing			
GCX3-10c	STORAGE ARRAY	@cx3-	10c	Used: 85.5%		> 95% in 100% in 4 months 7 months	124 Lun Warning Alert Triggered			
RAID10	STORAGE	Sstp- equalogi	c-01	Used: 24.8%		> 95% in 100% in > 1 year > 1 year	 85 Pool Warning 4 75 SAM Warning 			
Stp-equalogic 01	STORAGE ARRAY	Sstp- equalogi	c-01	Used: 18.7%		> 95% in 100% in > 1 year > 1 year	69 Alert Reset			
syd-esx- cluster-rdm- un05.1	LUN	Sstp-er 02	plogic-	Used: 15.7%	> 90% in > 1 year	> 95% in 100% in > 1 year > 1 year	e 42 Storage Array Warning			
RAID50	STORAGE POOL	Sstp- equalogi	c-01	Used: 10.9%		> 95% in 100% in > 1 year > 1 year	32 Agent Available 4 19 SAM Critical			
∢ ∢ Page[1 of 3 🕨	H Items	s on page 5 Sho	w all	Displayi	ng objects 1 - 5 of 14	 11 SAM Licensing 11 Pool Up 			
							8 SAM Monitor Down			



solarwinds

This 'solution' requires that the storage manager manually correlate the different reports these software applications provide. Then they must be combined with other data points, like information from the virtual infrastructure, and then rolled up into a single report that can be presented to management. Using standard tools in a mixed vendor environment would seem like it requires an 'advanced degree in spreadsheets'.

To make this first best practice manageable, storage managers should look at using third party software tools that can consolidate and normalize all of this information from a variety of storage platforms. Products like SolarWinds Storage Resource Monitor provide a single pane of glass inventory of the storage environment.

BEST PRACTICE # 2 – OPTIMIZE YOUR STORAGE ASSETS

Unification of storage information onto a single storage management tool has more value than simply providing reports to management. As stated in the opening, different storage systems perform different roles. With a combined view, where the storage manager can see, volume by volume, the activity being required of those volumes, they are better-equipped balance workloads.

Further, if the storage management tool can interface with the host infrastructure to provide application-level, or even virtual server-level, performance reporting that information could then be mapped into an overall optimization strategy. For example, if a virtual machine has very low storage I/O requirements it could be migrated to a lower performing, but less expensive storage system. This would free up a higher performing system for critical VMs and save money.

	ICATIONS WEB STORAGE VIRTUALIZATION ishboard Capacity Dashboard Environment
APPSTACK ENVIRONMENT	IP; Expand All IP; Collapse All III Show Names
Narrow your Environment STATUS (ALL) Composition Critical Wanning Unknown	
Up Up DISPLAY NAME (ALL)	(1) P PULCATIONS (13) (24) APPLICATIONS (13) ADD P TRANSACTIONS (1)
APPLICATIONS (APPLICATION) Microsoft IIS MSSQLSERVER Orion Server Show more	(n) (n) (n) (n) (n) (n) (n) (n) (n) (n)
Add Filter Properties APPLY FILTER Clear All	Image: services (s4 or 144) Image: services (s4 or 144) </td
	WIRTUAL CENTERS (2)

solarwinds

Optimizing storage assets often brings the discussion of storage tring. A storage management tool that can see across different vendors' storage products can also report on free space. Thanks again to the virtual environment, it's relatively easy to shift workloads between storage systems without disrupting users.

This unified view not only helps with balancing the current workloads, but provides critical information required when adding new workloads. For example, if a new virtual machine needs to be created and it's going to support a demanding application, the Storage Resource Monitornow has an instant view into which volumes had the lowest number of VMs active on them and which have the most available bandwidth.

If a volume is not available to support the required storage I/O of the new VM, a tool like Storage Resource Monitor can help the organization rebalance other workloads so that the new VMs can be squeezed in. No longer does the first reaction have to be purchasing a new storage system.


Even if it's decided that a new performance oriented storage tier is needed, a unified view will help the storage manager understand how much performance and how much capacity is required so that exactly the right storage system can be chosen.

BEST PRACTICE # 3 – UNIFIED MONITORING

Another big challenge in managing a mixed storage vendor environment is the time it takes to "check-in" with the system to make sure it's operating correctly. In some cases this becomes a once a day ritual that may take a few hours for the storage manager to work through, assuming there are no problems. Other than the obvious time consumption, this process would not allow storage manager to know if there's a problem when one develops in the afternoon. It may go unnoticed and get worse prior to the next morning's check.

Management Kanowledge Alert 🛛 🐼 Turn O	IIIII If this alert definition	History of this alert on this object LAST 7 DAYS This alert on this object was already triggered: 302 times				EDIT HELP	
			EVENT				TIME STAMP
Alert Status Overview		Alert Triggered LUN Total Latency i	triggered.	2/4/2015 11:12 AM			
		Alert Reset	2/4/2015 10:57 AM				
CURRENT STATUS	ACTIVE TIME	SEVERITY	Alert Triggered LUN Total Latency i	s greater than or equ	ual to 20ms was	triggered.	2/4/2015 8:57 AM
T . (Alert Reset	2/4/2015 8:27 AM			
Triggered	31m	Warning	Alert Triggered LUN Total Latency i	s greater than or equ	al to 20ms was	triggered.	2/4/2015 7:42 AM
			H 4 Page 1 of 4 • •	Items on page [5 Show al	I Displa	aying objects 1 - 5 of 19
MESSAGE LUN Total Latency is greater th	an or oqual to 20mc w	Other Objects currently exp	eriencing the s	ame alert (f	5)	EDIT	
Long Total Latency is greater in	an or equal to zonis w	as inggered.	OBJECT NAME	ALERT	ACTIVE TIME	TRIGGER TIME	ACKNOWLEDGED BY
			St.Petersburg ESXi 5.5 Cluster Lun		3h 2m	2/4/2015 8-42 AM	Not yet
MORE DETAILS		St. Petersburg ESXi 5.5 Cluster Lun	cele-	1h 47m	2/4/2015 9:57 AM	Not yet	
Trigger time: 2/4/2015 1	1:12 AM	lab-dem-sql-lun01	Show	3h 2m	2/4/2015 8:42 AM	Not yet	
Triggered by: 🧓 Tokyo	Hyper-V Cluster 2	Tokyo Hyper-V Cluster	Show	3h 2m	2/4/2015 8:42 AM	Not yet	
	Latency is greater th	Ex-esx-02_RDM	Show	3h 2m	2/4/2015 8:42 AM	Not yet	
Escalation: No Actions Acknowledged by: Not yet	Defined	Top 10 Objects by trigger co	ount of this ale			EDIT HELP	
ACKNOWL	EDGE	OBJECT NAME	WAS TRIGGERED	ACTIVE	THE	LAST TRIGGER	
			SYD-2K3-FCHBA, EMC	794x		gered now	2/4/2015 10:57 AM
		SYD-2K3-FCHBA*EMC	793x		gered now	2/4/2015 10:57 AM	
Alert Definition Details		SYD-2K3-FCHBA+EMC	793x		gered now	2/4/2015 10:57 AM	
		SYD-2K3-FCHBA; EMC	793x			2/4/2015 10:57 AM	
Name:	an or equal to 20ms	SYD-2K3-FCHBA: EMC	r d2X	(1000-10 0 0-000-000-000-000-000-000-000-000-00		2/4/2015 10:57 AM	





With the unified storage management tool alarms, a threshold can be set to notify the storage manager in the event of such a problem. This accomplishes two goals. First, the storage manager no longer has to spend every morning logging in to every storage system to see if it's functioning properly. The return of literally hours a day can be invaluable.

Second, with an alerting function, any time an error or performance condition occurs the storage manager can be notified and immediately take corrective action. These alerts can be more than a message saying simply "running out of disk space". They can also be more sophisticated, such as sending an alert if volume response time is higher than a given threshold. This allows the storage manager to more quickly resolve problem areas and also be proactive in addressing performance problems.

BEST PRACTICES # 4 – OPERATIONAL PREPAREDNESS


With a unified view of the storage infrastructure that's updated in near real-time the storage manager can develop a history of information that allows them to more accurately predict future storage trends. One of the most difficult tasks for an IT department is the creation of a storage budget. The problem is that inaccurate usage predictions often lead to an "aim high" storage purchasing strategy, which inflates the storage budget.

Storage Obje	EDIT HELP						
RESOURCE	TYPE	ARRAY	LAST 7 DAYS		WARNING	CRITICAL	AT CAPACITY
GCX3-10c	STORAGE ARRAY	@CX3-10c		Used: 85.5%	> 90% in 2 months	> 95% in 4 months	100% in 7 months
RAID10	STORAGE POOL	equalogic-01		Used: 24.8%	> 90% in > 1 year	> 95% in > 1 year	100% in > 1 year
😪 stp-equalogic -01	STORAGE ARRAY	Stp- equalogic-01		Used: 18.7%	> 90% in > 1 year	> 95% in > 1 year	100% in > 1 year
Syd-esx- cluster-rdm- lun05.1	LUN	Stp-eqlogic- 02		Used: 15.7%	> 90% in > 1 year	> 95% in > 1 year	100% in > 1 year
RAID50	STORAGE POOL	dastp- equalogic-01		Used: 10.9%	> 90% in > 1 year	> 95% in > 1 year	100% in > 1 year

With this strategy, the storage budget is often consumed upfront and the capacity purchased may go unused or idle for months, if not years. Unlike wine which becomes more expensive with age, storage gets cheaper. Accurate storage trending capabilities provided by solutions like - Storage Resource Monitor will allow the storage manager to buy only the storage that's required for that particular purchasing cycle. This frees up IT budget for other tasks and projects.

Trending also allows the storage manager to stop purchasing on a per-gigabyte basis alone. With trending in place, the storage manager may learn that their current storage budget can be used to buy less capacity, but more performance. A faster performing system will then lead to easier day-to-day system management because it can eliminate the ongoing task of performance tuning.





SUMMARY

While storage vendors have long propagated the idea of purchasing a single system, this is often not in the best interest of the customer. All-in-one solutions typically limit the IT team's ability to address specific issues and meet current budget realities. Mixed storage system environments can provide this flexibility, but at an increased cost of management. The role of a third-party storage management tool is to normalize the cost of management to the point that multiple storage systems can be managed as if they were all created by the same vendor.

SOLARWINDS STORAGE RESOURCE MONITOR

- Monitoring storage performance & isolating hotspots in your multi-vendor SAN and NAS solution
- Automates storage capacity planning & reporting
- Monitor storage arrays from EMC®, NetApp®, HP®, IBM®, Dell®, Hitachi Data Systems® (HDS), and more
- Integration with Virtualization Manager and Server and Application Monitor for end-to-end visibility from application to virtualization to the storage

DOWNLOAD FREE TRIAL

ABOUT SOLARWINDS

SolarWinds (NYSE: SWI) provides powerful and affordable IT management software to customers worldwide. Focused exclusively on IT Pros, we strive to eliminate the complexity in IT management software that many have been forced to accept from traditional enterprise software vendors. SolarWinds delivers on this commitment with unexpected simplicity through products that are easy to find, buy, use, and maintain, while providing the power to address any IT management problem on any scale. Our solutions are rooted in our deep connection to our user base, which interacts in our online community, thwack®, to solve problems, share technology and best practices, and directly participate in our product development process. Learn more at http:// www.solarwinds.com.

©2015 SolarWinds, Inc. All rights reserved. SolarWinds[®], the SolarWinds logo, ipMonitor[®], LANsurveyor[®], and Orion[®] are among the trademarks or registered trademarks of the company in the United States and/or other countries.All other trademarks are property of their respective owners. WP-1503